

TIP Criteria Revisions: Scoring Framework

August 20, 2020

Matt Genova

Transportation Improvement Program Manager

Boston Region Metropolitan Planning Organization

Today's Presentation

- Goal/questions for today
- Current scoring framework
- Summary of MPO feedback
- Proposed new framework
- Next steps
- Discussion



Goal for Today: Provide feedback on the proposed new scoring framework and point allocations



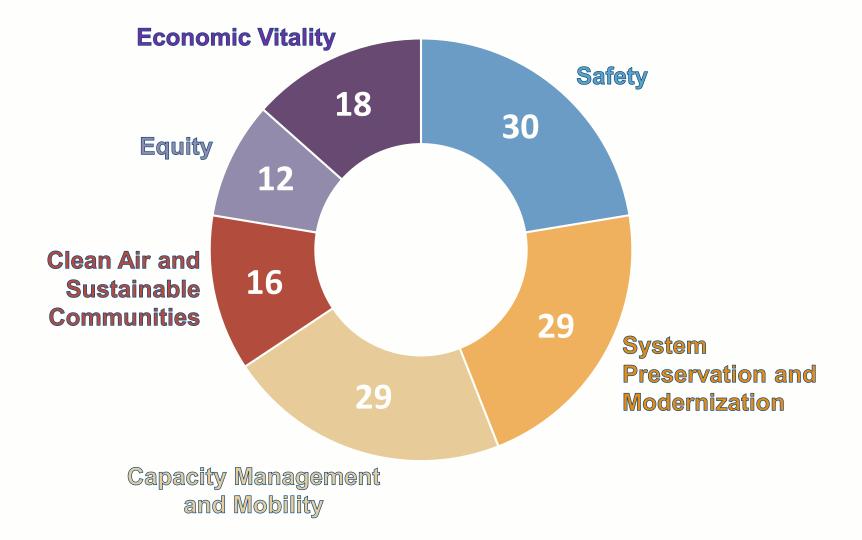
Questions for Today

- 1. Do you support transitioning to a new overall point total?
- 2. Do you support increasing the value of Transportation Equity as a portion of total score?
- 3. Do you support the idea of using different goal area weightings across different investment programs?

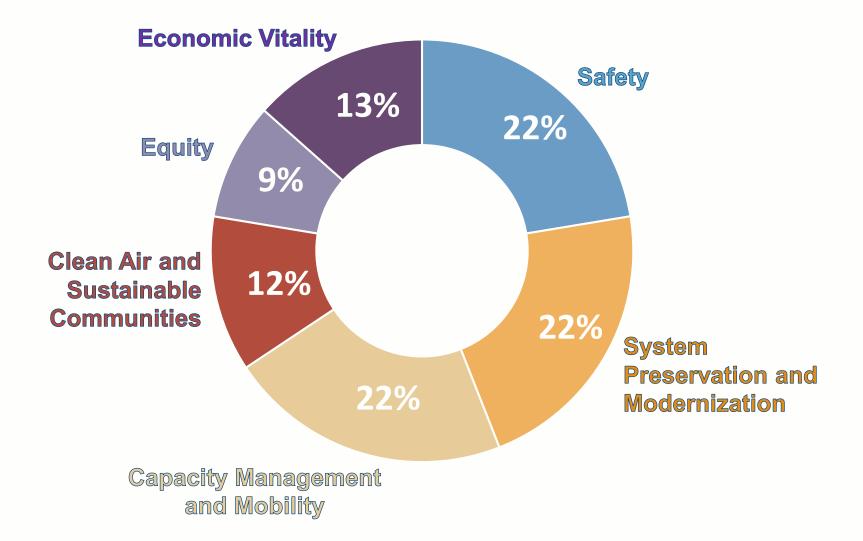


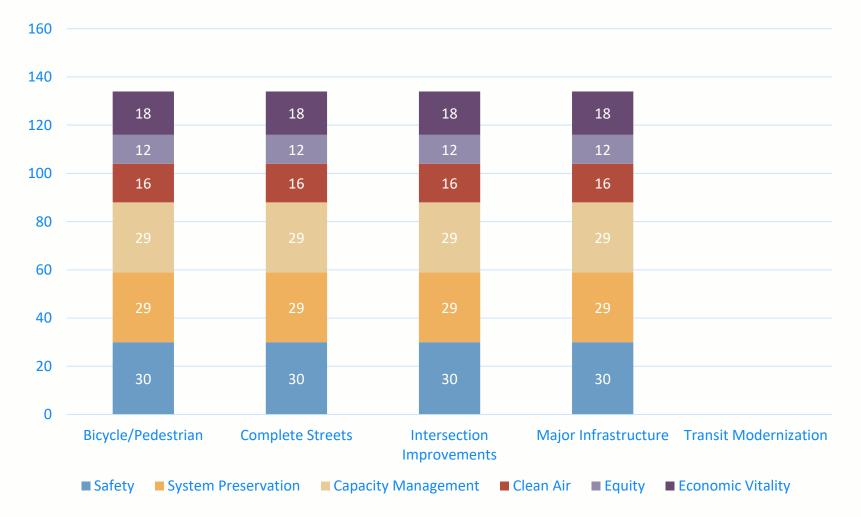


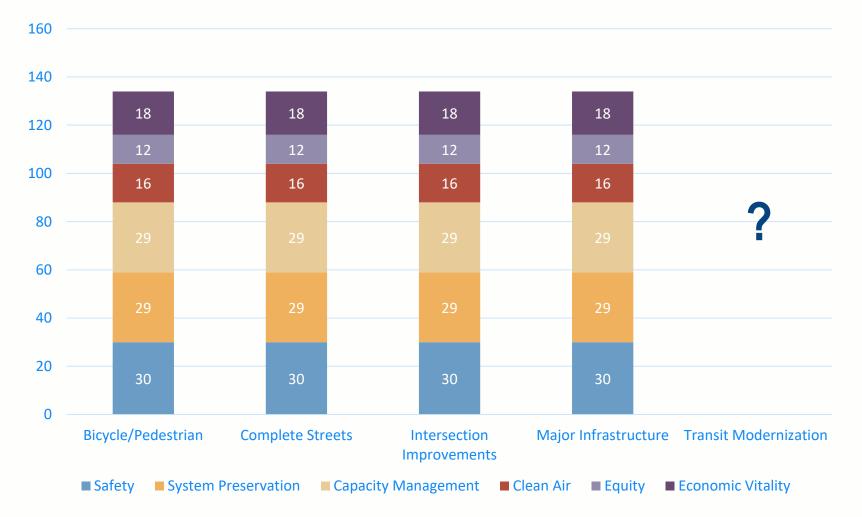
Current TIP Criteria: Point Allocations (134 Possible Points)



Current TIP Criteria: Point Allocations (134 Possible Points)









- Survey (December 2019): Most important goals for transportation projects
 - 1. Equity (73%)
 - 2. Pedestrian safety (55%)
 - 2. Promoting economic development (55%)
 - 2. Prioritizing buses (55%)
 - 5. Bicycle safety (45%)
 - 5. Reducing emissions (45%)



• Focus Group (July 2020)

Safety is the most important thing a project can accomplish



- Focus Group (July 2020)
 - Safety is the most important thing a project can accomplish
 - System preservation second in importance



- Focus Group (July 2020)
 - Safety is the most important thing a project can accomplish
 - System preservation second in importance
 - Capacity management points should be focused on non-SOV modes



- Focus Group (July 2020)
 - Safety is the most important thing a project can accomplish
 - System preservation second in importance
 - Capacity management points should be focused on non-SOV modes
 - Equity should be highlighted separately from base scoring



- Focus Group (July 2020)
 - Safety is the most important thing a project can accomplish
 - System preservation second in importance
 - Capacity management points should be focused on non-SOV modes
 - Equity should be highlighted separately from base scoring
 - Point disparities between goal areas should be reduced



- Focus Group (July 2020)
 - Safety is the most important thing a project can accomplish
 - System preservation second in importance
 - Capacity management points should be focused on non-SOV modes
 - Equity should be highlighted separately from base scoring
 - Point disparities between goal areas should be reduced
 - Overall scoring system should be legible



- Focus Group (July 2020)
 - Safety is the most important thing a project can accomplish
 - System preservation second in importance
 - Capacity management points should be focused on non-SOV modes
 - Equity should be highlighted separately from base scoring
 - Point disparities between goal areas should be reduced
 - Overall scoring system should be legible
 - No strong preference on different weights across investment programs



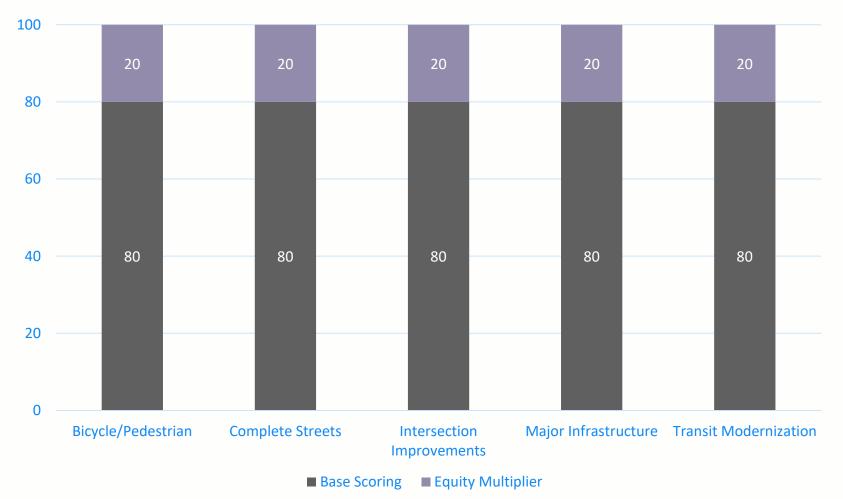
Proposed New Framework

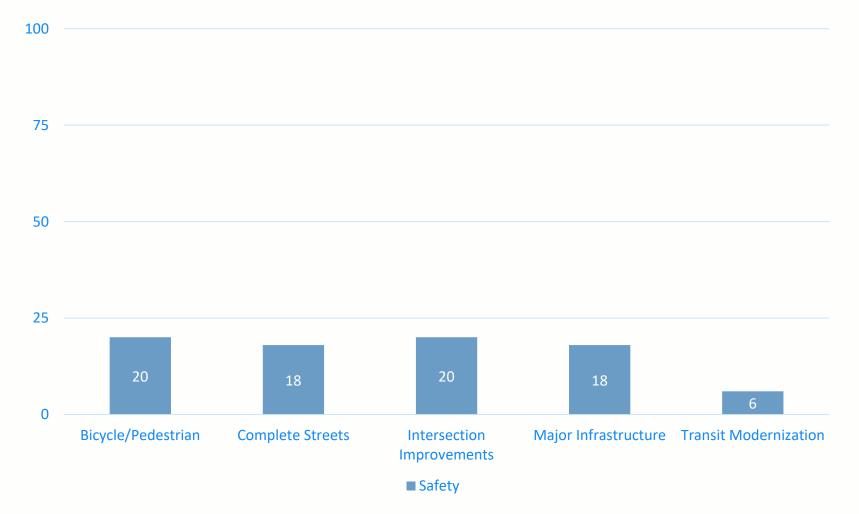


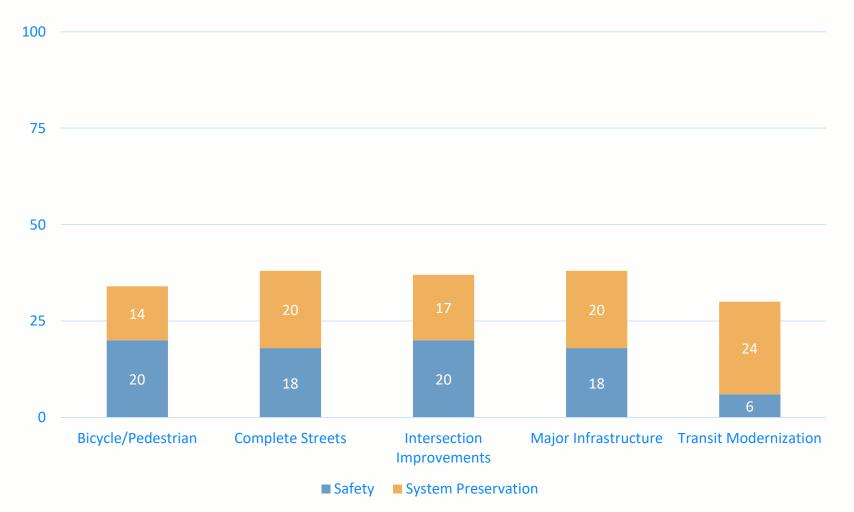
Approach to New Framework

- Incorporate MPO member feedback
- Make final score legible
- Increase the overall weight of Transportation Equity, while highlighting these points as distinct







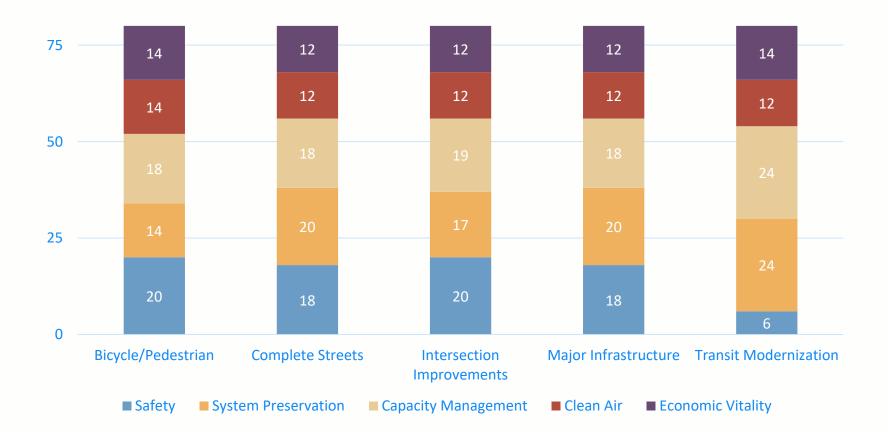


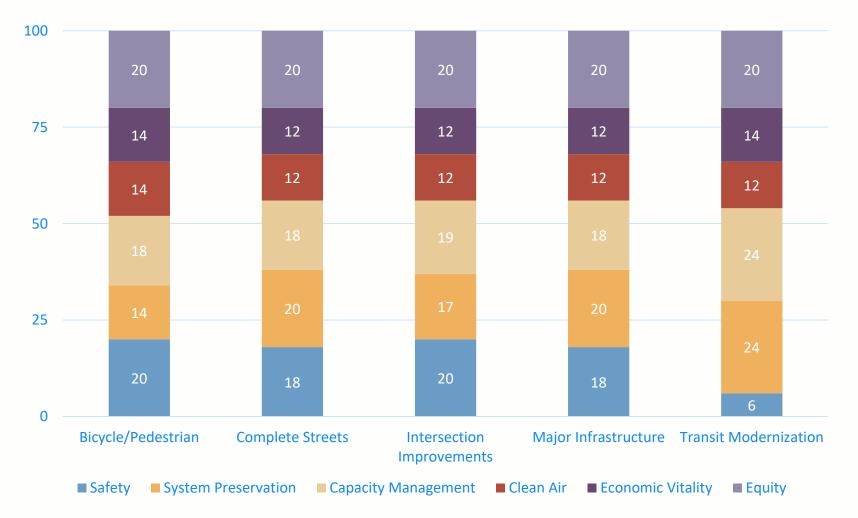


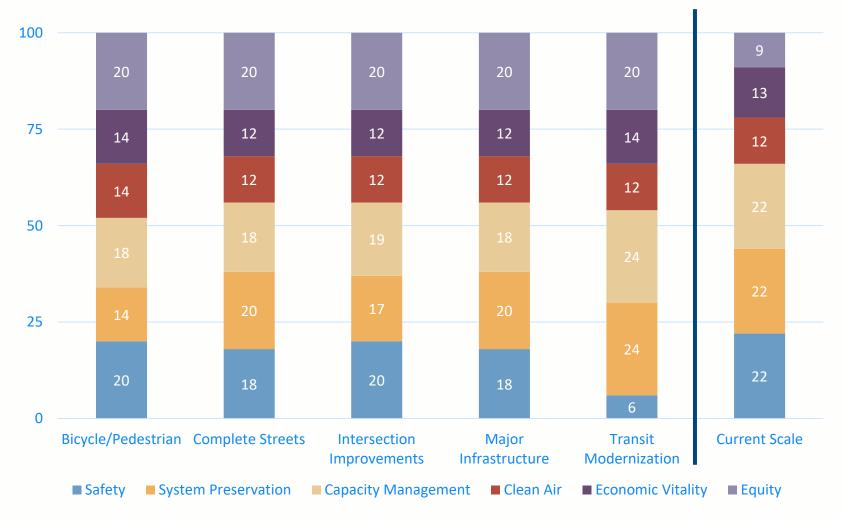
Safety System Preservation Capacity Management



100







	Points Possible		
Safety	20		
System Preservation	17		
Capacity Management	19		
Clean Air	12		
Economic Vitality	12		
Base Score	80		
Equity Score			
Total Score			

	Points Possible		
Safety	20		
System Preservation	17		
Capacity Management	19		
Clean Air	12		
Economic Vitality	12		
Base Score	80		
Equity Score	38	 	
Total Score	118		

	Points Possible	Points Scaled	
Safety	20	20	
System Preservation	17	17	
Capacity Management	19	19	
Clean Air	12	12	
Economic Vitality	12	12	
Base Score	80	80	
Equity Score	38	20	
Total Score	118	100	

	Points Possible	Points Scaled	Points Scored	
Safety	20	20	14	
System Preservation	17	17	12	
Capacity Management	19	19	7	
Clean Air	12	12	6	
Economic Vitality	12	12	9	
Base Score	80	80		
Equity Score	38	20		
Total Score	118	100		

	Points Possible	Points Scaled	Points Scored	
Safety	20	20	14	
System Preservation	17	17	12	
Capacity Management	19	19	7	
Clean Air	12	12	6	
Economic Vitality	12	12	9	
Base Score	80	80	48	
Equity Score	38	20	22	
Total Score	118	100	N/A	

	Points Possible	Points Scaled	Points Scored	Final Score
Safety	20	20	14	14
System Preservation	17	17	12	12
Capacity Management	19	19	7	7
Clean Air	12	12	6	6
Economic Vitality	12	12	9	9
Base Score	80	80	48	48
Equity Score	38	20	22	
Total Score	118	100	N/A	

Equity Points **Possible Points** X Equity Scale = Equity Score

Equity Points **X** Equity Scale = Equity Score

$$\frac{22}{38}$$
 X 20 = 11.6

	Points Possible	Points Scaled	Points Scored	Final Score
Safety	20	20	14	14
System Preservation	17	17	12	12
Capacity Management	19	19	7	7
Clean Air	12	12	6	6
Economic Vitality	12	12	9	9
Base Score	80	80	48	48
Equity Score	38	20	22	
Total Score	118	100	N/A	

	Points Possible	Points Scaled	Points Scored	Final Score
Safety	20	20	14	14
System Preservation	17	17	12	12
Capacity Management	19	19	7	7
Clean Air	12	12	6	6
Economic Vitality	12	12	9	9
Base Score	80	80	48	48
Equity Score	38	20	22	11.6
Total Score	118	100	N/A	

	Points Possible	Points Scaled	Points Scored	Final Score
Safety	20	20	14	14
System Preservation	17	17	12	12
Capacity Management	19	19	7	7
Clean Air	12	12	6	6
Economic Vitality	12	12	9	9
Base Score	80	80	48	48
Equity Score	38	20	22	11.6
Total Score	118	100	N/A	59.6

Proposed Scoring Framework: Evaluation

Benefits

- More legible system
- Higher Equity weighting
- Retains importance of Safety and System Preservation
- More focused criteria



Proposed Scoring Framework: Evaluation

Benefits

- More legible system
- Higher Equity weighting
- Retains importance of Safety and System Preservation
- More focused criteria
- Drawbacks
 - Fewer gradations within criteria
 - Introduction of extra calculation





Today: Discuss scoring framework





Today: Discuss sc framework	oring Next MPO Mee Discuss initial scores and pu	test	
August 20	September 3		
			STON REGO STUMPTON

AN PLANNING OF

Today: Discuss scor framework	ing Next MPO Mee Discuss initial scores and pu	test	Future MPO Meetings: Discuss additional test scoring and finalize criteria
August 20	September 3	Septembe	er 17 – October 1



Discussion



Questions for Today

- 1. Do you support transitioning to a 100-point scoring system?
- 2. Do you support increasing the value of Transportation Equity to 20% of total score?
- 3. Do you support the idea of using different goal area weightings across different investment programs?

